

2019 ANNUAL CITIZEN'S REPORT

ANNUAL REPORT TO THE CITIZENS OF CHEROKEE COUNTY, GEORGIA FOR FISCAL YEAR 2019: OCTOBER 1, 2018 – SEPTEMBER 30, 2019

IN THIS **REPORT**



3 About Cherokee County
4 Our Mission
5 2018 Happenings
6 Cherokee's Recognitions
7 Organizational Chart
8 Public Safety

- 9 Public Works
- 10 Recreation and Parks
- 11 Community Development/Industry Mix
- 12 Cherokee's Fund Balances
- 13 General Fund
- 14 Major Taxes Assessed by the County

- 15 Property Tax
- 16 Per Capita Comparisons
- 17 Financial Review of Fiscal Year
- 18 Revenues and Expenditures
- 19 Statement of Net Position
- 20 Capital Improvements

LETTER FROM THE CHAIRMAN

March 31, 2020

Citizens of Cherokee County, Georgia:

On behalf of the Cherokee County Board of Commissioners, I am pleased to present our annual Citizen's Report for Fiscal Year 2019 (FY19). This report is a summary of how your tax dollars and other revenues have been managed throughout the year. State law and local ordinances require that every general purpose local government publish a complete set of audited financial statements each fiscal year which is the Comprehensive Annual Financial Report (CAFR). You may obtain a copy of the CAFR on our <u>www.cherokeega.com</u>.

As part of our commitment to be transparent for our citizens, the Popular Annual Financial Report (PAFR) is published to summarize the County's financial activities. It provides an overview of our organizational structure, services offered to our citizens, and financial state. The information in this report is extracted from the County's CAFR. The PAFR is prepared by Cherokee County to increase public understanding and confidence in County government through an informal, easy, and user-friendly financial report.

Regards,

Harry

Harry Johnston Chairman, Cherokee County Board of Commissioners



Harry Johnston



Steve West





Raymond Gunnin



Benny Carter

Cory Ragsdale

BOARD OF COMMISSIONERS

Chairman: Harry J

Harry Johnston

- Board of CommissionersDistrict 1:Steve WestDistrict 2:Raymond GunninDistrict 3:Benny CarterDistrict 4:Cory Ragsdale
- Term: 4 years





ABOUT CHEROKEE COUNTY



Cherokee County was formed in 1830 from lands previously held by the Cherokee Indians. The very name of the county honors the proud people who first settled here. We are perfectly located 30 miles north of Atlanta where "Metro Meets the Mountains". There are 5 main municipalities in Cherokee County: Canton, Woodstock, Ball Ground, Holly Springs, and Waleska.



2019 Population Estimate	263,978
2010-2019 Population % Change	23.2%
Education Attainment:	

- High School Graduate 91.4%
- Bachelor's degree or higher 37.0%
 Median Family Income 79,670
 2019 Unemployment Rate:
- United States
 Georgia
 Cherokee County
 Square Miles of Area
 2019 General Millage Rate
 5.216

Cherokee County ranked in Top 10 counties to live in Georgia

2019 safest cities to live in Georgia:

- #14 Holly Springs
- #15 Woodstock
- #43 Canton

2nd lowest crime rate in 20 counties in Atlanta area. Second only to Forsyth County.

OUR MISSION

OUR GOAL

To preserve the **beauty**, **unique character**, and **desirability** of the Community where we **live**, **work**, and **play**.

OUR PROMISE

- Listen to you
- Respect your Rights
- Represent you with the highest standards of ethics and integrity



APPOINTED OFFICIALS

County Manager County Clerk County Attorney Jerry W. Cooper Christy Black Angela Davis, Jarrard & Davis LLP



OUR COMMITMENT

- Service Excellence & Continuous Improvement

- Accelerate Infrastructure Improvements
- **State-of-the-art** Public Safety facilities, training, and personnel

- Fiscal Responsibility & Conservative planning to maintain lowest tax rates in ARC - Metro Atlanta.

ELECTED OFFICIALS

Sheriff **Tax Commissioner District Attorney Chief Judge Superior Court Judge Superior Court Judge Clerk of Superior Court State Court Judge State Court Judge State Court Judge Juvenile & Family Court Judge Iuvenile & Family Court Iudge State Court Solicitor Magistrate Court Judge Judge of Probate Court** Coroner **Surveyor**

Frank Reynolds Sonva Little Shannon Wallace **Jackson Harris** David Cannon. Ir. **Ellen McElyea Patty Baker Michelle Homier** Alan Iordan Dee Morris **Anthony Baker John B. Sumner Jessica Moss James Drane** Keith Wood **Earl Darbv** Ron Wikle

THE 2019 HAPPENINGS



Dolly Pardon's *Heartstrings* is an American TV Series produced by Netflix. Canton and Free Home were used in the filming.


During 2019, Cherokee County **Office of Economic Development** received two awards:

1)"Georgia Deal of the Year" from the Georgia Economic Developers Association for The Mill on Etowah.

2) "Gold" Award for excellence in Economic Development from the Economic Development Council for **Cherokee 75 Corporate Park.**



Cherokee County is a **"Camera Ready** Community." 39+ Works, 8 TV episodes, 17 ads and promos, and 4 feature films were filmed in Cherokee County during 2019.






Stephen King's Doctor Sleep continues the story of Danny Torrance, 40 years after his terrifying stay at the Overlook Hotel in *The Shining*. Portions of the movie were filmed in Canton.

WellStar Health System opened the new Cherokee Health Park at Holly Springs, located off I-575 and Sixes Road. The Health Park is a four-story, 112,000 square foot facility and offers integrated care services, including primary care, specialty physicians, urgent care and rehabilitation and follow-up in one location.

The Cherokee County Adult **Detention Center** was used in the filming of *Sextuplets*. Marlon Wayans played all six main characters. The movie was released in 2019.





Yanmar EVO//Center, a multi-purpose showroom and training center, opened in 2017. **Yanmar** was the sight of the inaugural Cherokee Film Summit in 2019 which received the "Special Judges Award of **Excellence**" from the Southern Economic **Development Council.**



Northside Hospital-Cherokee opened in 2017. During 2018 an 8th floor opened with an additional 40 beds. In 2019 the hospital opened a five-story 125,000-square-foot medical office building and completed a twostory expansion of the Woman's Center and neonatal intensive care unit.

CHEROKEE'S RECOGNITIONS









SHERIFF'S OFFICE

The Sheriff's Office was awarded their initial accreditation through ACA (American Correctional Association) which earned us "Triple Crown" recognition through the National Sheriff's Association – CALEA, NCCHC, and ACA.

CHEROKEE PROBATION SERVICE

Newly created and acknowledged as a State-Recognized **Misdemeanor Probation Provider.**



ENGINEERING DEPT

Awarded the Merit Award in Engineering Excellence for the East Cherokee Drive at Gaddis Road Roundabout project.

FIRE & EMS

<u>Awards</u>

- Fire Training Center obtains Paramedic Training Center Accreditation

Fire Department

- Construction began on North Canton Fire Station
- Fire Prevention delivers "**Drunk Busters**" **Program** to students
- Added additional 24 hour ambulance totaling 13 serving Cherokee County
- Graduated 46 new fire recruit Firefighters



RECREATION & PARKS

Cherokee Recreation & Parks Agency received six awards from GRPA for outstanding programs and services, including:

GRPA District 5 Class Agency of the Year.

FINANCE GFOA Certificate of Achievement for Excellence in Financial Reporting

Certificate Achievement

GFOA Distinguished Budget Presentation Award



GFOA Award for Outstanding Achievement Popular Annual Financial Reporting



MARSHAL'S OFFICE

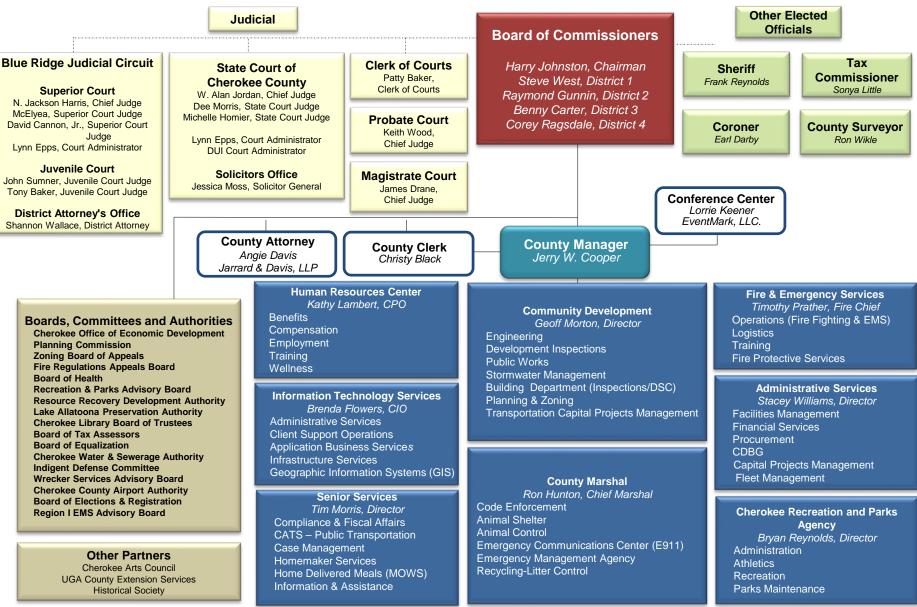
The Marshal's Office was recertified as a State certified law enforcement agency.

THE E-911 CENTER

Re-certified as a **Nationally Accredited 911 communications center**. It is **only 1 of 10** in the state and **1 of 99** in North America.



ORGANIZATIONAL CHART



PUBLIC SAFETY

DID YOU KNOW?

Fire Training Center obtained Paramedic Training Center Accreditation through CAAHEP(Commission on Accreditation of Allied Health Education Programs).

Animal Control handles calls in all cities of Cherokee County

You can find County ordinances online at www.municode.com.

	378
Firefighters/EMTS/Paramedics	385
Total Fire Incidents	597
Structure Fires	164
All Other Fire Incidents	433
Total EMS Incidents	18,348
All Other Incidents	8,970
Ambulance Transports	12,947
Code Enforcement Complaints	4,105
Animal Control Complaints	4,466
E-911 Call Volume	325,118
911 Lines	103,123
Administrative Lines	145,208
Alarm Lines	19,345
Outbound Calls	56,442

AVERAGE RESPONSE TIME 00:05:15 00:06:17 Law Enforcement Fire & Emergency Services



PUBLIC WORKS





The County maintains 6 miles of paved roadways. In 2019, our **Public Works crews** resurfaced 25 miles.

Bridges/Culverts Traffic Signals County Vehicles

CATS Transportation

21,986 riders on the Fixed Route System

Demand Response Service 8 riders

2 County Recycling Locations

75.5 tons of roadside litter was collected on **SUU**miles of roadway.

DID YOU KNOW?

Upcoming Projects in 2020 Univeter Road at New Light Road and Pinecrest Road intersections improvement and traffic signal Canton Road sidewalk - Cobb County line to Stockwood Drive Union Hill Road over Mill Creek bridge replacement SR 140 at East Cherokee Drive intersection improvement Woodstock Road at Victory Drive roundabout Wiley Bridge Road at Cox Road roundabout Batesville Road at Sugar Pike Road roundabout Union Hill Road at Lower Union Hill Road roundabout Holbrook Campground Road at County Line Road/Birmingham Road roundabout SR 140 at Sugar Pike Road traffic signal Trickum Road reconstruction - Sycamore Lane to Cobb County line Hames Road reconstruction County residents recycled **285** tons of glass County facilities are maintained by Property Maintenance with a total square footage of **1** Million Inspected **Stormwater** 2,105 structures and **110** miles of pipe and ditch. **Maintained and repaired** 886 structures, 26,218 feet of pipes. **Development Inspectors inspected** 6.435

sites for development/construction.

RECREATION & PARKS

DID YOU KNOW?



Making Life Better in Cherokee County By Preserving Our Parks and Facilities While Creating More Active and Healthier Communities through Recreation





Average Homeowner paid just \$8.61 for maintenance and operations of county parks and recreation programs in FY19

Over 3.4 Million Visits to Parks and Program Participations

- **Total Park Acres** 2,443 9.6
- **Total Park Acres per 1,000 Residents**
- **Events hosted in County Parks & Facilities** 82
- **Operating Expense per Acre** \$2,160
- **Cost Recovered through Earned Revenue** 52%
- National Average for Public Recreation Agencies Less than 25%

Combined, 82 baseball/softball, lacrosse tournaments and swim meets had more than \$10.5 Million impact on the local economy.

> *Source: Data collected from tournament & meet* organizers and Georgia Department of Tourism.

Acres Protected as Current & Future Parks

- Completed Cherokee County Recreation, Parks, Green Space & Trails Master Plan
- Added Outdoor Programming and More Therapeutic **Program Opportunities**
- Opened the Monument at Cherokee Veterans Park
- Added an outdoor Fitness Curt at Hobgood Park
- Expanded the Playground at Cherokee Veterans Park
- Added a New Pavilion at Cherokee Veterans Park



COMMUNITY DEVELOPMENT/INDUSTRY MIX

INDUSTRY GROWTH / INVESTMENT

ALMOST \$177,000,000 IN INVESTMENT

On average, Cherokee County has seen over 34% of growth and investment.

OVER 5100

New jobs generated from new project announcements/locations in the last 6 years



DID YOU KNOW?

The Cherokee County Airport is able to accommodate private jets.

Cherokee County is a part of the Atlanta Regional Commission (ARC).

299 plan for s

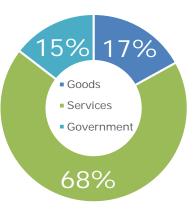
plans were submitted for site plan approval.



Map of Atlanta Regional Commission

5318 Business Licenses issued 737 New Business Licenses

INDUSTRY MIX



The industry mix was relatively unchanged from 2014 to 2018. Between 2000 to 2018, Cherokee's population grew 86.0% which created significant construction opportunities.

CHEROKEE'S FUND BALANCES

FUND BALANCE GROWING

GENERAL FUND

The General Fund is one of the three major funds and the general operating fund of the County. It supports the regular day-to-day operations. Fund balance has grown to 41.5% of 2019 expenditures.

FIRE DISTRICT FUND

The Fire District Fund is another major fund which is primarily supported by property taxes for the operations of the fire department. At fiscal year-end 2019, the total fund balance totaled 21.4% of expenditures.

SPLOST FUNDS (SALES TAX)

The SPLOST Funds (Special-Purpose Local-Option Sales Tax) comprise the third major fund. These funds account for collections of the SPLOST Tax. Capital project spending is dependent on the progress of construction. The fund collects sales tax revenue each month, if it is not spent in the current year, the balance will accumulate and carryforward, so the projects will be completed in future years.

OTHER SPECIAL REVENUE FUNDS

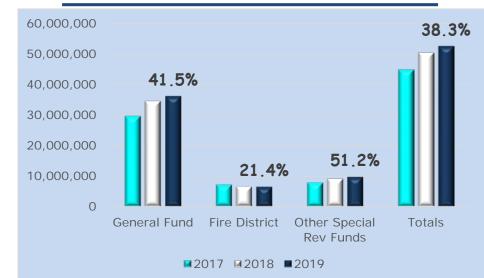
This category is a combination of all other special revenue funds. This does not include any construction or debt funds. These are the other funds that are needed in running the County. They include the E911 Fund, Hotel/Motel Tax Fund, Community Development Block Grant (CDBG) Fund, Parks and Recreation Fund, Law Library Fund, and many other funds related to the Judicial and Public Safety sections of the County. At year-end 2019 the total fund balance of these Funds was 51.2% of expenditures.

Total Fund Balances are



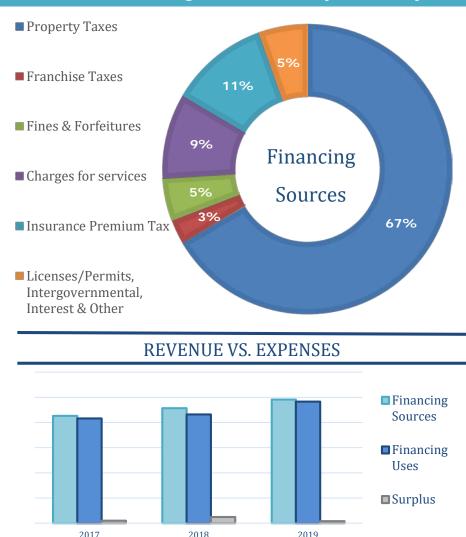
of Expenditures of the 2 major operating funds and special revenue funds

FY2019 BALANCES



GENERAL FUND

The General Fund is the County's primary operating fund. It accounts for all financial resources of the general government, except those required to be accounted for in another fund.



After the County collects taxes and other revenue, the monies must be spent efficiently to provide services to our citizens and businesses. The expenditures of the General Fund are classified by the type of service provided:

General Government Judicial Services Public Safety Public Works Health & Welfare

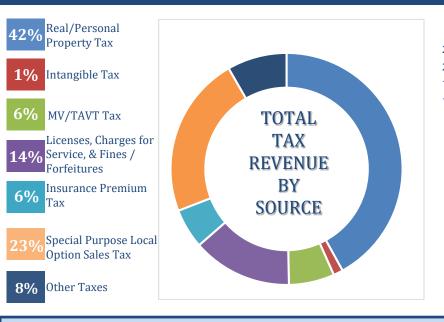
49%

Culture & Recreation Housing & Development Capital Outlay Intergovernmental Debt Service

Other



MAJOR TAXES ASSESSED BY THE COUNTY



AD VALOREM TAX / TAVT

The TAVT (Title Ad Valorem Tax) fee was implemented in 2013 and generated new revenue for the County's General Fund, but this fee eliminated sales tax on vehicle sales.

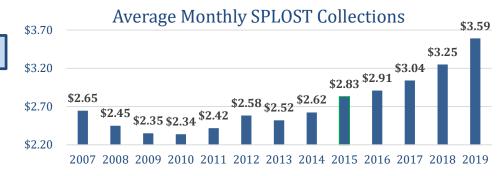
SALES TAX

SPLOST tax revenue peaked in 2007 but decreased from 2008 until 2010 because of the economic downturn. The revenue began to increase and 2015 taxes exceeded the 2007 totals. The total is now increasing each year. The amount collected in 2019 was more than 35% greater than the 2007 total.



PROPERTY TAX

Property taxes are recognized as revenues in the fiscal year for which they are collected. Property taxes collected in September are for the next fiscal year beginning October 1. The 2019 Tax Digest increased 7.57% with 4.56% new growth. In July 2019, the County did complete a full rollback of millage rates. Cherokee County has the third lowest combined millage rate in the metro-Atlanta area.



WHERE DOES YOUR PROPERTY TAX DOLLAR GO?



\$0.69 Cherokee County School District



Median value of a home in FY2019 was \$274,200* compared to \$256,300 in FY2018

	•
<u>Taxes on a \$274,200 h</u>	ome in FY 2019
County	\$546.01
Fire	\$358.54
Parks Bond	\$ 52.64
Voor Totol	\$957.20
Year Total	\$ 757120
The average t	axpayer
_	axpayer per day
The average t paid \$2.6 3	axpayer per day n the price

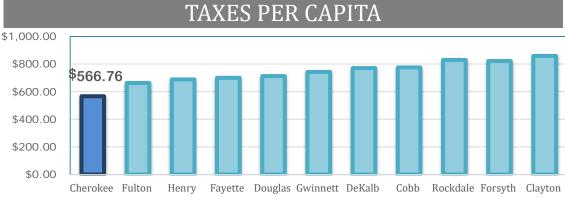
*Source: Cherokee County Tax Assessor

\$0.18 Cherokee County

\$0.12 Cherokee County Fire & Emergency Services

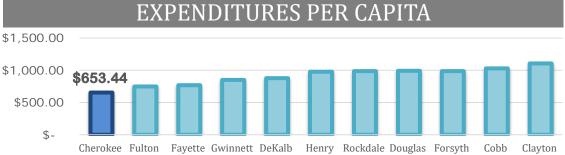
\$0.01 Cherokee County Parks

PER CAPITA COMPARISONS

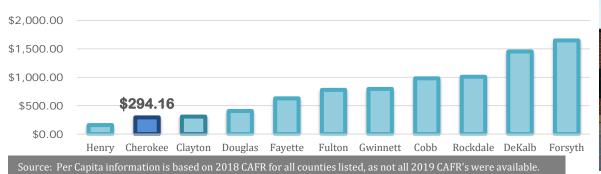








LONG TERM DEBT PER CAPITA





FINANCIAL REVIEW OF FISCAL YEAR

Statement of Revenues. Expenditures & in Changes in Fund Balances (Governmental

Statement of Revenues.

Funds)

Governmental Funds (e.g. General Fund, E-911 Fund, etc.) Figures presented in millions. Totals subject to rounding

	FY 2017	FY 2018	FY 2019	
Revenues:				
Property Taxes	\$85.4	\$89.9	\$96.0	
Insurance Premium Taxes	9.3	10.0	10.7	
Sales and Use Taxes	36.6	39.0	43.6	
Other Taxes (Alcohol, Franchise, Other)	4.0	3.9	4.1	
Licenses and Permits	3.3	3.3	2.7	
Intergovernmental	9.5	12.4	14.3	
Fines and Forfeitures	6.6	6.8	6.1	
Charges for Services	18.0	19.3	20.8	
Investment Earnings	0.9	2.0	3.4	
Contributions and Donations	0.3	0.4	0.2	
Other Revenues	1.6	1.4	1.7	
Total Revenues:	\$175.6	\$188.4	\$203.7	
Expenditures:				
General Government	\$12.4	\$16.0	\$15.1	
Judicial	16.7	¢10.0	19.8	
Public Safety	70.3	73.4	81.1	
Public Works	9.3	10.8	12.2	
Health and Welfare	3.1	3.0	3.2	
Culture and Recreation	8.4	7.6	7.8	
Housing And Development	4.3	5.0	5.5	
Capital Outlay	31.2	13.3	39.3	
Intergovernmental	10.3	10.4	12.7	
Debt Service	11.4	7.5	11.5	
Total Expenditures:	\$177.4	\$164.7	\$208.3	
Excess (deficiency) of Revenues	\$1.8	\$23.7	-\$4.7	
over (under) Expenditures	\$1.0	\$23.1	ψ <i>i</i>	
Total other financing sources (uses)	-\$.9	-\$.6	-\$2.2	
Net Changes in Fund Balances	-\$2.7	-\$23.1	-\$6.9	
	***	* 1 0 1	¢107-6	
Beginning Fund Balances	\$106.6	\$104.5	\$127.6	
Prior Period Restatement				
Ending Fund Balances	\$104.5	\$127.6	\$120.7	

The Financial Review section is designed to provide details on the financial health and stability of Cherokee County. Included within this section are discussions of major revenue sources and major expenditure categories, analysis of fund balances, analysis of net position and significant financial trends. Information contained within this section is intended to provide the reader with an increased level of understanding of how available resources are utilized to provide services to the Citizens of Cherokee County.

During fiscal year 2019, the county's governmental funds reported a combined ending fund balance of \$120.7 million, which indicates a decrease of \$6.9 million from the prior year. This decrease in fund balance is attributed to SPLOST revenue that has been accumulating, now in the process of being spent on an addition to the jail. This decrease is somewhat offset by an increase in the property tax digest.

Proprietary Funds (EMS, Conference Center, w Internal Service Funds), Figures presented in millions. Totals subject to rounding

The County's proprietary		FY 2017	FY 2018	FY 2019
funds reported a combined	Operating Revenues:			
ending net position of \$1.8	Charges for Services	\$21.4	\$21.6	\$24.0
million which was a decrease	Miscellaneous Revenue	1.9	0.6	1.2
of \$.9 million from 2018.	Total Operating Revenues:	\$23.3	\$22.2	\$25.2
The EMS and Conference	Operating Expenses:			
Center fund balance declined	Personal Services	\$6.3	\$6.1	\$8.4
\$.9 million while the internal	Contractual Services	2.6	2.5	2.8
service funds for fleet and	Claims Paid	14.0	14.1	16.9
healthcare fund balance	Supplies	1.4	1.3	1.4
remained the same.	Bad Debt	0.0	0.0	0.0
	Depreciation	0.5	0.5	0.5
	Total Operating Expenditures:	\$24.8	\$24.4	\$30.0
	Operating Income (Loss)	-\$1.5	-\$2.2	-\$4.8
ources: Cherokee County omprehensive Financial Report	Non-Operating Revenues			
or the respective Fiscal Year	Gain (Loss) on disposal of capital asset	0.0	\$0.0	\$0.0
	Contributions	0.0	0.0	0.0
tatement of Revenues,	Total Non-Operating Revenues	\$0.0	\$0.0	\$0.0
xpenditures & in Changes in	Capital Contributions	0.0	0.0	0.0
und Balances (Governmental	Transfers-in	1.6	2.3	3.0
unds)	Changes in Net Position	\$0.1	\$0.1	-\$1.8
tatement of Revenues, xpenditures & in Changes in Net	Beginning Net Position as restated	\$4.0	\$3.7	\$3.5
osition (Proprietary Funds)	Ending Net Position	\$4.1	\$3.8	\$1.8

REVENUES AND EXPENDITURES

Revenues

For fiscal year ending September 30, 2019, the County's revenues for all Governmental Funds totaled \$203.7 million, which was \$15.3 million higher than FY2018. There were several factors contributing to this increase:

Property tax revenue increased \$6.0 million. Cherokee County Commissioners approved a full rollback of millage rates in 2019. The increase in property taxes was due to a 4.56% increase in new growth and higher TAVT receipts.

Sales tax revenue also increased \$4.6 million in 2019. Sales tax has been steadily increasing due to the building and opening many of many new businesses, such as the Outlet Shoppes of Atlanta, located in Woodstock, Cabela's and the Canton Exchange.

Intergovernmental revenue increased from \$12,388,444 in 2018 to \$14,317,096 in 2019, or \$1,928,652. The largest portion of this increase was due an increase in the LMIG grant from GDOT (Georgia Department of Transportation) and another GDOT payment for a GDOT Off System Safety Project. In addition, Cherokee County has signed IGA's with the City of Canton and the City of Holly Spring for the purchase of an 800 MgHZ radio project.

2019 Total Governmental Fund Revenues -\$203,657,177 OTHER TAXES 7% LICENSES & PERMITS 2% INTERGOVT 3% CHARGES FOR SERVICES 11% FINES & FORFEITURES 4% MISCELLANEOUS 4%

The **Insurance Premium tax** increased \$.7 million in 2019.

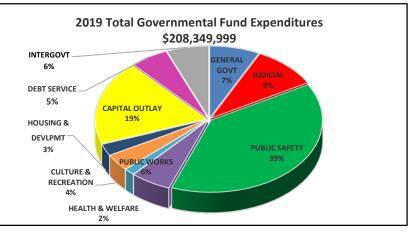
Expenditures

For fiscal year ending September 30, 2019, the County's governmental funds totaled \$208.3 million. Expenditures within Government Funds decreased \$43.7 million between 2018 and 2019. Major variances include the following:

The majority of the increase were in **Capital Outlay** expenditures as \$26M was spent as the Adult Detention Center expansion began. Several other new projects began due to the SPLOST renewal last year. These included upgraded equipment (\$7M) for E911, Public Safety vehicles (\$2.5M), new Public Works facility (\$1.2M), and Parks Land purchase of \$1M.

Public Safety increased spending \$7.7 million. All employees received a 3% COLA and the cost of health and pension benefits increased. The Fire Department added 13 new positions to upgrade existing stations. The Sheriff's office added 14 new positions in anticipation of the jail expansion, which began in 2019. Inmate medical costs increased \$.3M.

General Government decreased expenditures \$821,492 from 2018. There is an explanation for this. In 2018 Cherokee County made an additional payment of \$1.8M to fund the Defined Benefit Plan. This payment artificially increased 2018 expenses. No additional payment was made in 2019, so in effect, there was an increase of \$1.0M in expenditures in 2019. This increase covered the 3% COLA that all employees received in 2019.



STATEMENT OF NET POSITION AS OF SEPTEMBER 30, 2019

	FY 2017	FY 2018	FY 2019
Total Assets	\$1,184,452,098	\$1,180,187,236	\$1,185,658,765
Deferred Outflows of Resources	19,002,569	34,625,062	58,168,129
Total Liabilities	(165,528,372)	(163,491,617)	(190,345,907)
Deferred Inflows of Resources	(76,026,991)	(94,740,416)	(97,903,982

Net Position

The Statement of Net Position is designed to provide readers with a broad overview of Cherokee County's governmental and business-type activities, in a manner similar to a private sector business. This statement presents the difference between the County's Assets and Deferred Outflows of **Resources from Liabilities** and Deferred Inflows of **Resources as Net Position.**

DEPINIMION OF VEV MEDMO



Total Liabilities and Deferred Inflows of Resources

Net Position

\$956,580,265

\$955,577,005

The County's Assets and **Deferred Outflows** recognized an increase during the year ending September 30, 2019 of \$1.2 million. This increase can be attributed to an increase in deferred outflows related to the pension plan. The County's Liabilities and Deferred Inflows increased by \$.3 million primarily attributed the 3% cola that all employees received.

DEFINITIO	UN OF KEY TERMS	Outflow o
Assets	Any resource owned by the County. May be tangible or intangible. Includes cash, investments,	Resource
	buildings, and roads.	Deferred
Liabilities	Future spending of revenue as a result of past transactions and other past events. Liabilities are	Inflow of Resource
	reported on a balance sheet and are divided into two categories:	Resource
	 Current liabilities: These liabilities are reasonably expected to be liquidated within a year. Long-term liabilities: These liabilities are reasonably expected not to be liquidated within a year. 	Net Positi
	- Long-term natinities. These natinities are reasonably expected not to be inquitated within a year.	

Deferred Outflow of Resources	A consumption of net assets by the government that is applicable to a future reporting period. An example of a deferred outflow is a grant paid in advance of meeting the timing requirement.
Deferred Inflow of Resources	An acquisition of net assets by the government that is applicable to a future reporting period. An example of a deferred inflow of resources are taxes received in advance of the period for which they are levied.
Net Position	Total assets minus total liabilities of either the County as a whole or for a specific fund (e.g. EMS and Conference Center).

CAPITAL IMPROVEMENTS/6-YEAR CIP

CAPITAL IMPROVEMENT PROJECTS UNDER CONSTRUCTION COMPLETED DURING FISCAL YEAR 2019

Public Works Projects Completed

-East Cherokee Drive at Gaddis Road roundabout -East Cherokee Drive at Holly Springs Parkway -Bells Ferry Road at Ridge Road with traffic signal -East Cherokee Drive at Tripp Road with traffic signal -Animal Shelter built barn with fence -Batesville Road at Lower Birmingham Road -33 Miles of Roadways resurfaced

Under Construction:

- -SR 140 at Lower Burris Rd/Puckett Creek Rd with traffic signal
- -Earney Road Reconstruction Old Country Place to Capital City Club Dam
- -Little Road reconstruction-Hickory Rd to Vaughn Rd -Copper Creek Drive sidewalks

Equipment

-Ford F150 4x4 Extended Cab pickup trucks (6) -Ford F250 Extended Cab service body truck -Ford F350 4x4 Crew Cab service body truck -Kubota SVL95 Track Skidsteer Loader -Kubota KX080 Mini Excavator -Massey Ferguson MF5712SL Mowing Tractors (2)

Parks and Parks Improvements Completed

-Monument at Cherokee Veterans Park -Playground expansion at Cherokee Veterans Park -Outdoor fitness court at Hobgood Park -Pavilion at Cherokee Veterans Park

In Design

- LB Ahrens Recreation Center Phase 1

Public Safety Projects

-Purchased 3 canine officers -Purchased 15 Sheriff vehicles -Fire purchased a transit connect van -Fire purchased an E-One Typhoon Engine -Fire purchased 3 cardiac Monitors -Marshal created a new Probation Office -Animal Shelter completed Surgery/Medical

-Animal Shelter Elite dental unit with compressor



The chart to the right displays a 3 year history of the County's expenditures for capital assets and infrastructure. The amount spent in 2019 was \$59.5M. This is \$46.2M more than was spent in Fiscal Year 2018. The reason for this increase was timing of projects. Revenue has been collecting in SPLOST 2012 for the construction of a jail addition. During 2019 construction began on the jail and greatly increased the amount of expenses for the year.



FY 2017 FY 2018 FY 2019

\$253 million SPLOST

The SPLOST Funds account for sales tax collections and project expenses. Most of the County's capital projects are funded by SPLOST funds. These funds collect sales tax revenue each month, if this revenue is not spent in the current year, the balance will accumulate and carryforward, and the projects will be completed in future years.



Annual Growth 37% From 2014 to 2019 6.7% Projection for 2020



Source: Cherokee County, Comprehensive Annual Financial Report for the respective Fiscal Year, Statement of Revenues, Expenditures & Changes in Fund Balance (Governmental Funds).



Government Finance Officers Association

Award for Outstanding Achievement in Popular Annual Financial Reporting

Presented to

Cherokee County Board of Commissioners

Georgia

For its Annual Financial Report for the Fiscal Year Ended

September 30, 2018

Christophen P. Morrill

Executive Director/CEO



Cherokee County Board of Commissioners

1130 Bluffs Parkway Canton, GA 30114 (678) 493-6000 www.cherokeega.com

